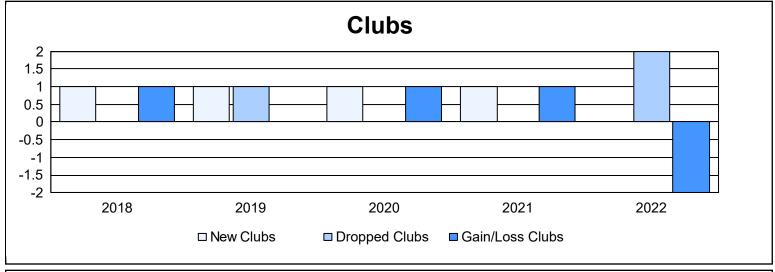
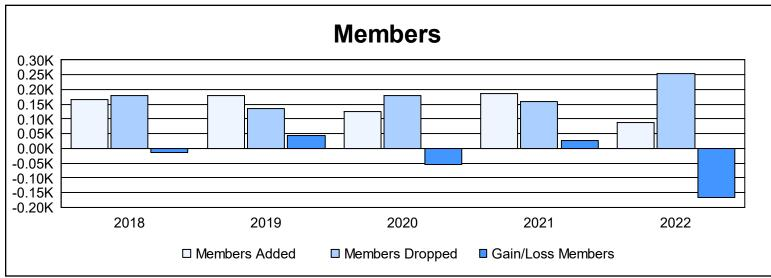
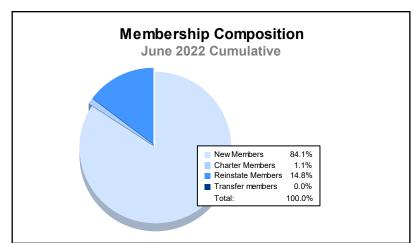
District 310 C

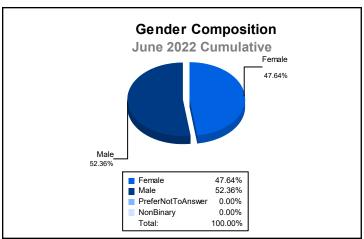
As of June 2022 Cumulative

Year	New Clubs	Dropped Clubs	Gain/ Loss Clubs	New Members	Charter Members	Reinstate Members	Transfer Members	Total Member Added	Total Members Dropped	Gain/ Loss Members
2017-2018	1	0	1	128	27	8	2	165	179	-14
2018-2019	1	1	0	137	31	10	0	178	134	44
2019-2020	1	0	1	97	20	5	3	125	180	-55
2020-2021	1	0	1	140	24	18	3	185	159	26
2021-2022	0	2	-2	74	1	13	0	88	253	-165
Average	1	1	0	115	21	11	2	148	181	-33









MBR0065 Page 2 of 2 6/8/2023 7:59:23AM